AIRS Calibration Update and Radiometric Uncertainty Estimate

Thomas S. Pagano^a
Evan M. Manning^a, Steven E. Broberg^a, Hartmut Aumann^a,
Margie Weiler^b, Kenneth Overoye^b

^aJet Propulsion Laboratory, California Institute of Technology, 4800 Oak Grove Dr., Pasadena, CA 91109 tpagano@jpl.nasa.gov, (818) 393-3917, http://airs.jpl.nasa.gov ^bBAE Systems, Nashua, New Hampshire, 03064 (Retired)

GSICS Annual Meeting 2019, Frascati, Italy

March 7, 2019







Agenda



NASA AIRS on Aqua

- AIRS in excellent shape. Expect mission to continue beyond 2022.
- AIRS designed and tested to produce SI traceable radiances
- Legacy data set connects to operational weather sounders: CrIS, IASI
- Interest in AIRS radiance data record growing due to long duration in space and overlap with current sounders. Participation in GSICS more important.
- Radiometric Calibration Coefficients Updated
 - Current operational version using pre-launch coefficients (V5)
 - Updates provided to polarization, emissivity, nonlinearity (V7k)
- V7k Improvements seen in:
 - Reduced Bias and L/R Assymetry in Cold Scenes
 - Agrees better with CrIS
 - Improvement in Radiometric Accuracy
- Spatial-Radiometric Interdependencies
 - Changing spatial response in AIRS impacts channel-to-channel calibration and trends
 - New correction methods in place




The Aqua Spacecraft Launched May 4, 2002



Moderate Resolution Imaging Spectroradiometer (MODIS) GSFC/Raytheon



Atmospheric Infrared Sounder (AIRS) JPL/BAE SYSTEMS




AQUA Spacecraft
GSFC/NGST




Advanced Microwave Scanning Radiometer (AMSR-E) MSFC/JAXA




Advanced Microwave Sounding Units (AMSU-A/B) JPL/Aerojet



Humidity Sounder from Brazil (HSB) JPL/Aerojet





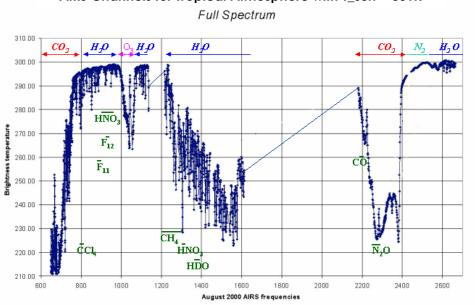
Clouds and Earth Radiant Energy System (CERES) LaRC/NGST

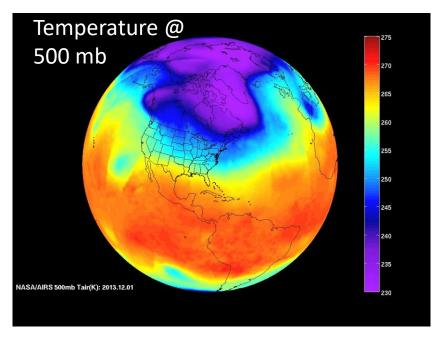


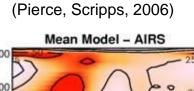
IR Sounders Support Weather Forecasting and Climate Science



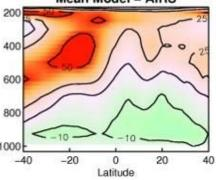






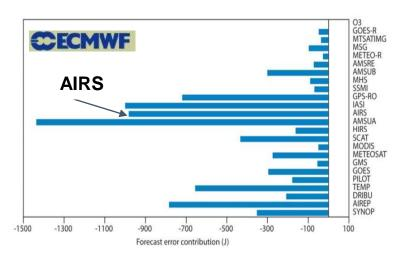


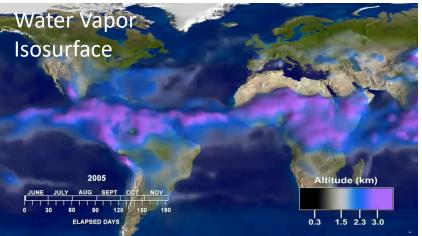
Water Vapor Climatology



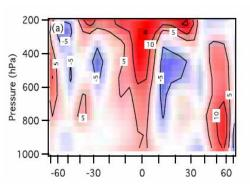
JPL/GSFC







Water Vapor Feedback (Dessler, Texas A&M, 2008)

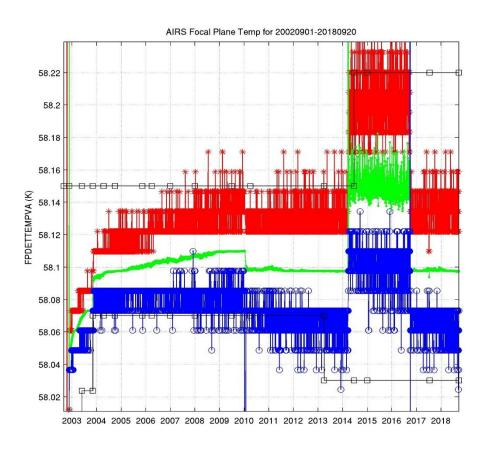




AIRS Remains Healthy

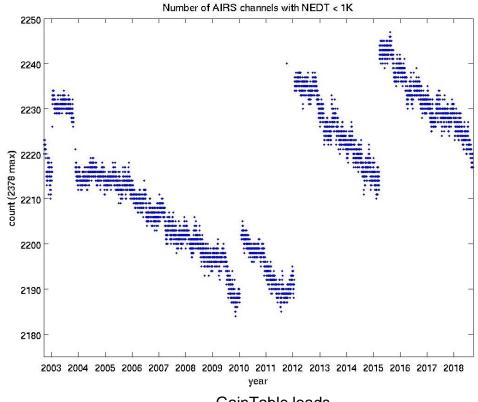


Minimal Trends in Instrument Telemetry



Focal Plane temperature has remained within a 0.25 K range throughout the AIRS mission. Note: Median temperature (green) rose ~0.06 K during 2014-2016 Cooler A anomaly

Detector Operability Maintained Throughout Mission



GainTable loads

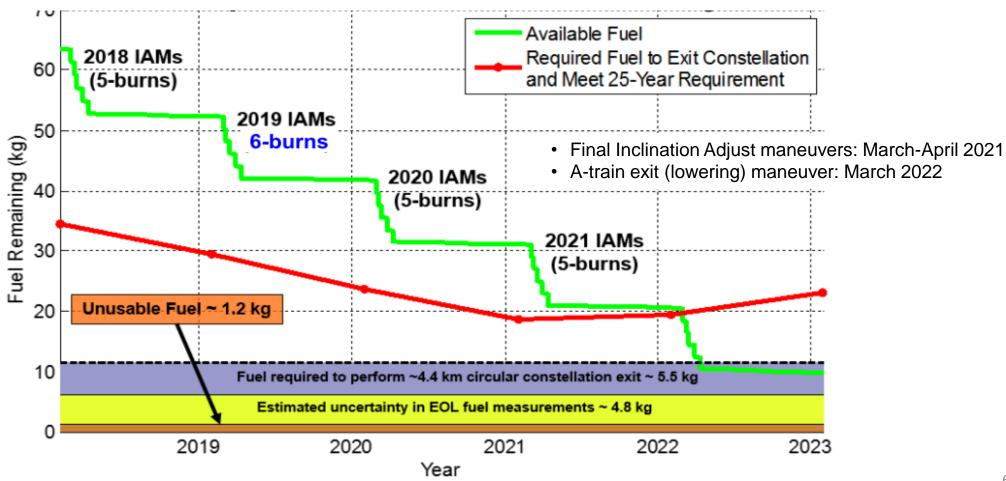
2003-01-10 2013-06-10 2003-11-18 2015-03-23 2012-01-21 2018-xx-xx



Aqua Expected to Last beyond 2022



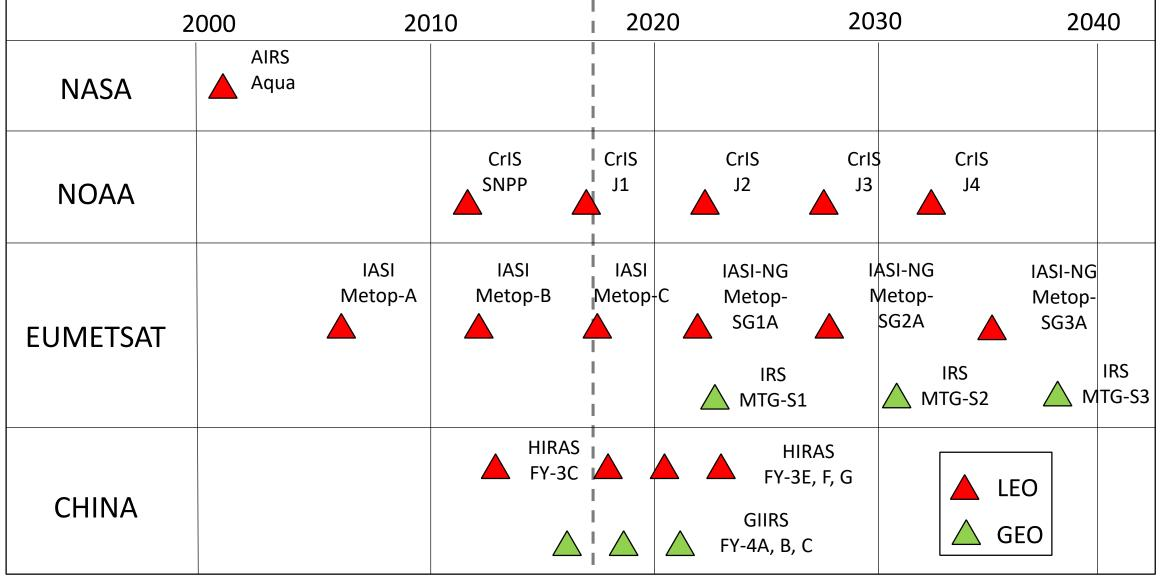
- Aqua Flight Operations Team is continuing to test alternate orbit-lowering maneuver(s)
- Post-2022 orbit will also have thermal impact on AIRS specifically, 2nd stage heater will need to draw more power to maintain spectrometer temperature
- AIRS is expected to last the life of the spacecraft





AIRS Success Followed by Numerous Operational Sounders Worldwide







AIRS Demonstrates Key IR Sounding Technologies

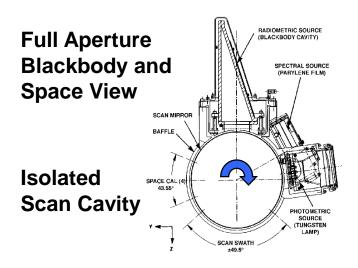


AIRS Features

- Orbit: 705 km, 1:30pm, Sun Synch
- Pupil Imaging IFOV: 1.1° x 0.6° (13.5 km x 7.4 km)
- Scanner Rotates about Optical Axis (Constant AOI on Mirror)
- Full Aperture OBC Blackbody, ε>0.998
- Full Aperture Space View
- Solid State Grating Spectrometer
- Temperature Controlled Spectrometer: 158K
- Actively Cooled FPAs: 60K
- No. Channels: 2378 IR, 4 Vis/NIR
- Mass: 177Kg,

Power: 256 Watts,

Life: 5 years (7 years goal)





Temperature Controlled Instrument



Active Detector Cooling



Grating Spectrometer

IR Spectral Range: $3.74\text{-}4.61~\mu\text{m},~6.2\text{-}8.22~\mu\text{m},~8.8\text{-}15.4~\mu\text{m}$ IR Spectral Resolution: $\approx 1200~(\lambda/\Delta\lambda)$ No. IR Channels: 2378~IR

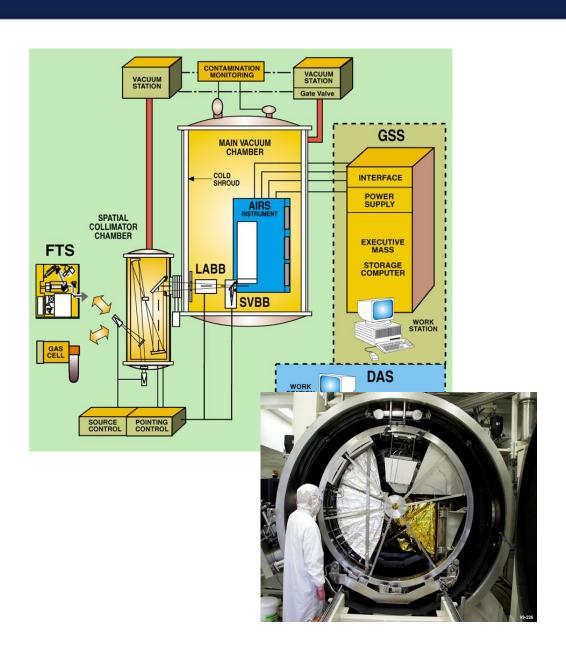


Extensive Pre-flight Calibration on AIRS Ties to NIST Standards



Radiometric Response

- Emissivity, Nonlinearity
- Stray Light, Polarization
- Scan Angle Dependence in TVAC
- Transfer to On-Board Blackbody
- 2 TVAC Cycles
- Spectral Response
 - SRF Characterization with FTS
 - Channel Spectra Characterized
- Spatial Response
 - Top-hat Functions All Channels
 - Stray Light Excellent
 - Far Field Response Excellent
- Good Documentation
 - Over 400 Design File Memos





AIRS Radiometric Transfer Equations



Scene Radiance

$$L_{ev} = L_{o}(\theta) + \frac{c_{1}'(dn_{ev} - dn_{sv}) + c_{2}(dn_{ev} - dn_{sv})^{2}}{[1 + p_{r}p_{t}cos2(\theta - \delta)]}$$

Mirror Polarization Contribution

$$L_{o}(\theta) = \frac{L_{sm}p_{r}p_{t}\left[cos2(\theta - \delta) - cos2(\theta_{sv,i} - \delta)\right]}{\left[1 + p_{r}p_{t}cos2(\theta - \delta)\right]}$$

Gain Term

$$c_{1}' = \frac{[\varepsilon_{obc}P_{obc} - L_{o}(\theta_{obc})][1 + p_{r}p_{t}cos2\delta] - c_{2}(dn_{obc} - dn_{sv})^{2}}{(dn_{obc} - dn_{sv})}$$

 $L_{ev} = Spectral \ Radiance \ in \ the \ Earth \ Viewport \ (W/m2-sr-\mu m)$

 L_{sm} = Spectral Radiance of the Scan Mirror for Unity Emissivity at T_{sm} (W/m²-sr- μ m)

 $L_o = Spectral\ Radiance\ Correction\ for\ Scan\ Mirror\ (W/m^2-sr-\mu m)$

 $c_1 = Instrument \ gain \ (W/m^2-sr-\mu m-counts)$

 c_2 = Instrument nonlinearity (W/m²-sr- μ m-counts²)

 $dn_{ev} = Digital \ counts \ while \ viewing \ Earth for each footprint \ and \ scan \ (counts)$

 dn_{sv} = Digital counts while viewing Space for each scan (counts)

 p_{t} =Product of scan mirror and spectrometer polarization diattenuation (unitless)

 θ = Scan Angle measured from nadir (radians)

 δ = Phase of spectrometer polarization (radians)

 P_{obc} = Plank Blackbody function of the OBC blackbody at temperature T_{obc} (W/m²-sr- μ m)

 T_{obc} = Telemetered temperature of the OBC blackbody (K) with correction of +0.3K.

 ε_{obc} = Effective Emissivity of the blackbody

 dn_{obc} = Digital number signal from the AIRS while viewing the OBC Blackbody

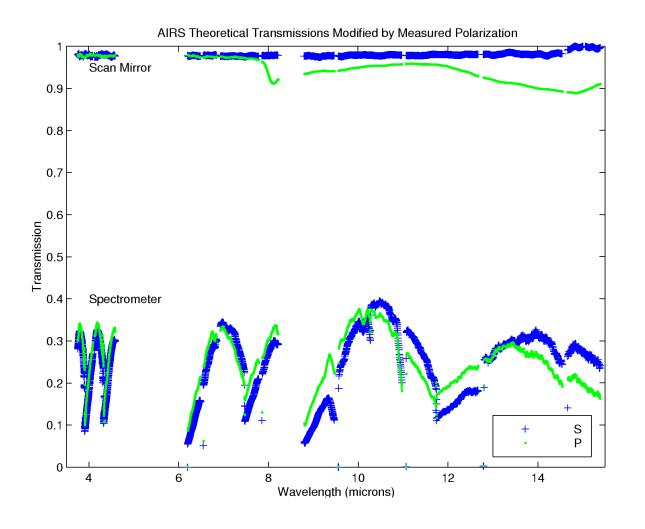
- T. Pagano et al., "Reducing uncertainty in the AIRS radiometric calibration", Proc. SPIE 10764-23, San Diego, CA (2018)
- T. Pagano et al., "Pre-Launch and In-flight Radiometric Calibration of the Atmospheric Infrared Sounder (AIRS)," IEEE TGRS, Volume 41, No. 2, February 2003, p. 265
- T. Pagano, H. Aumann, K. Overoye, "Level 1B Products from the Atmospheric Infrared Sounder (AIRS) on the EOS Aqua Spacecraft", Proc. ITOVS, October 2003

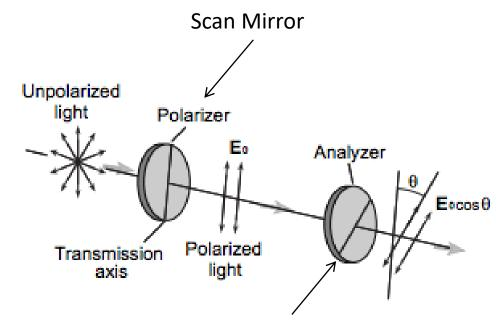




AIRS Scan Mirror and Spectrometer Act Like Polarizer and Analyzer







Spectrometer

$$L_{ev} = L_{o}(\theta) + \frac{c_{1}'(dn_{ev} - dn_{sv}) + c_{2}(dn_{ev} - dn_{sv})^{2}}{[1 + p_{r}p_{t}cos2(\theta - \delta)]}$$

Assumes all space views at 90°

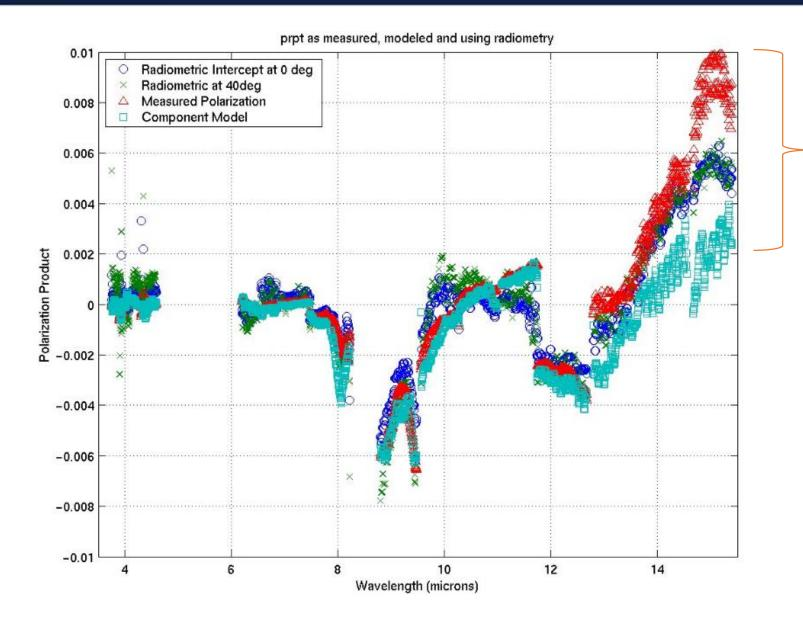
$$L_{o}(\theta) = \frac{L_{sm}p_{r}p_{t}[cos2(\theta - \delta) + cos2\delta]}{[1 + p_{r}p_{t}cos2(\theta - \delta)]}$$



Multiple Methods Used to Determine p_rp_t in V5



V5 Coefficients
Determined PreLaunch and Not
Changed Since

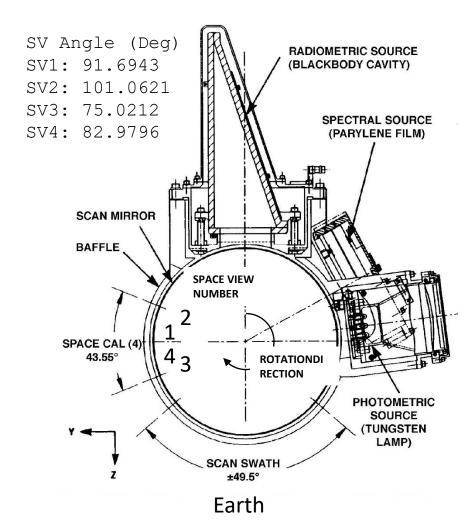


High Uncertainty Especially in LWIR

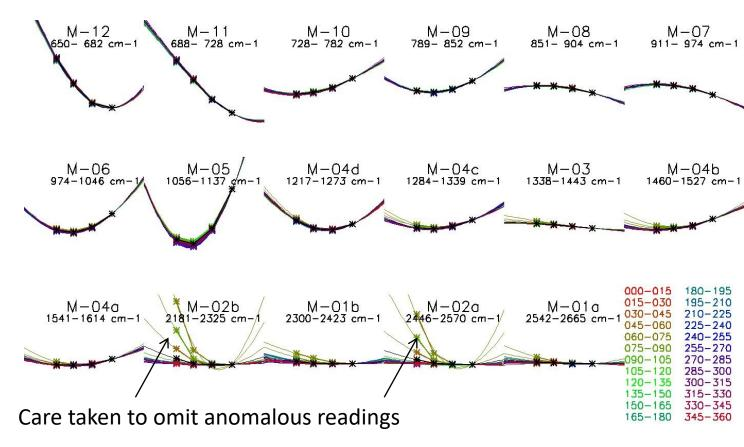
V5 is average of "Measured" and "Modeled" polarization, with Phase = 0

New Method Uses Multiple Space Views to Derive Polarization





Every space view in the mission used to give 171 monthly averages

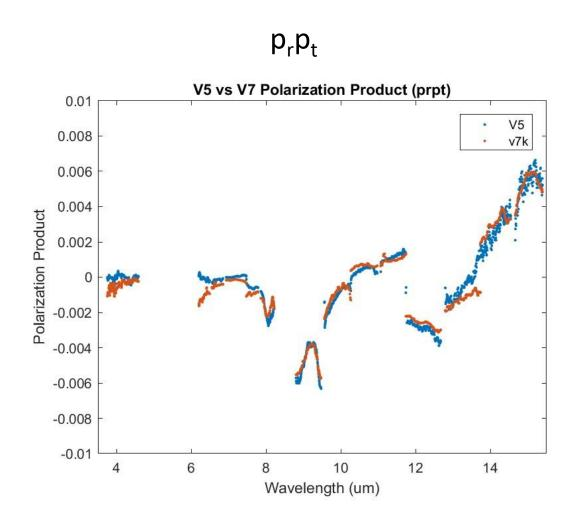


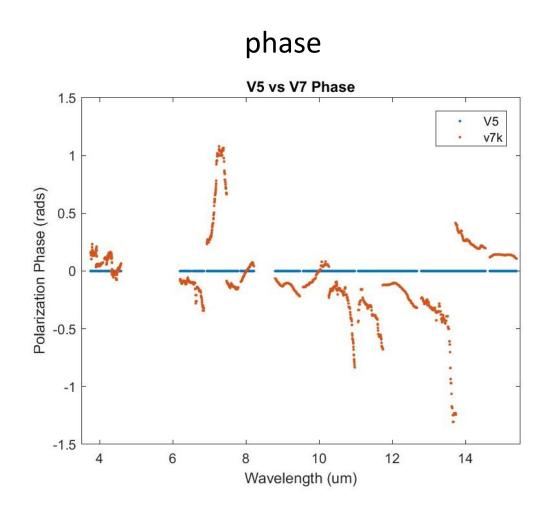
 $(dn_{sv,i} - dn_{sv,i})c_1' = -L_{sm}p_r p_t [cos2\theta_{sv,i}cos2\delta + sin2\theta_{sv,i}sin2\delta + cos2\delta]$



V7k Compared to V5: Polarization and Phase



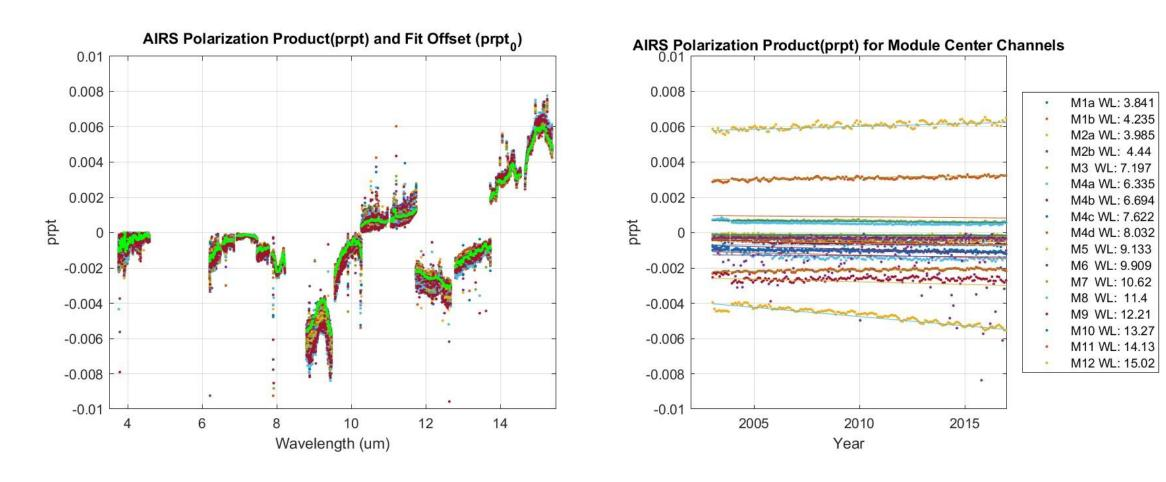






Polarization Parameters Calculated Over Mission Life



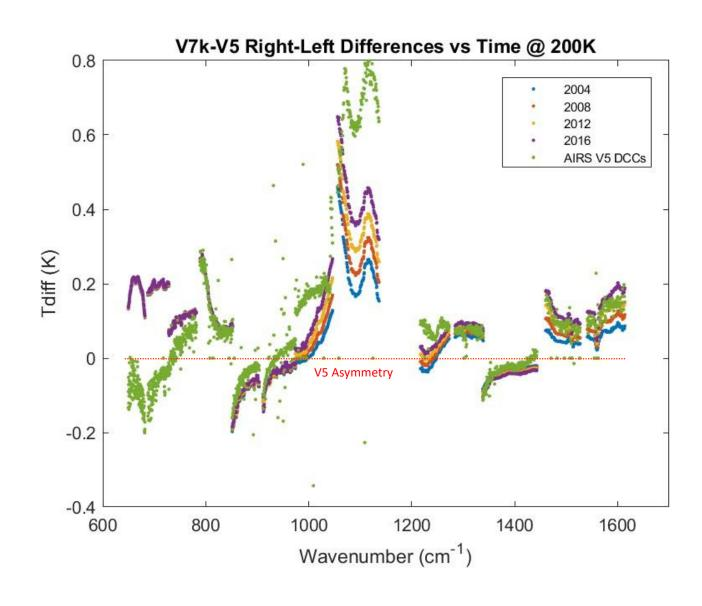


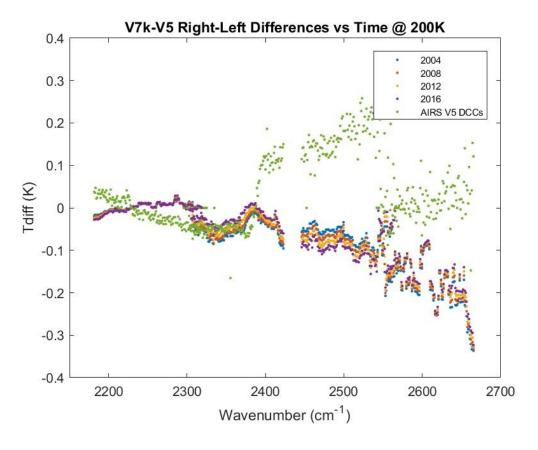
Polarization and Phase in V7k are Time Dependent Using Linear Fit Offset and Slope



L/R Asymmetries V7k Compared to V5 DCCs





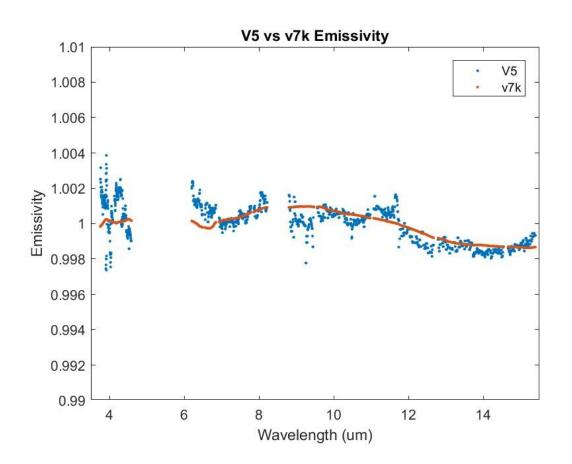




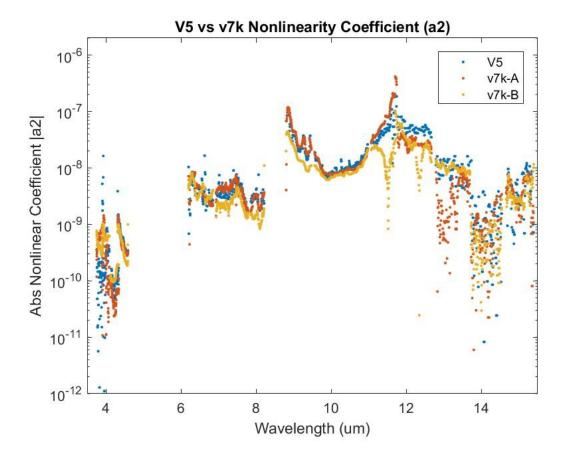
Changes Made to Emissivity and Nonlinearity



V7k Emissivity Smoothed over Channels



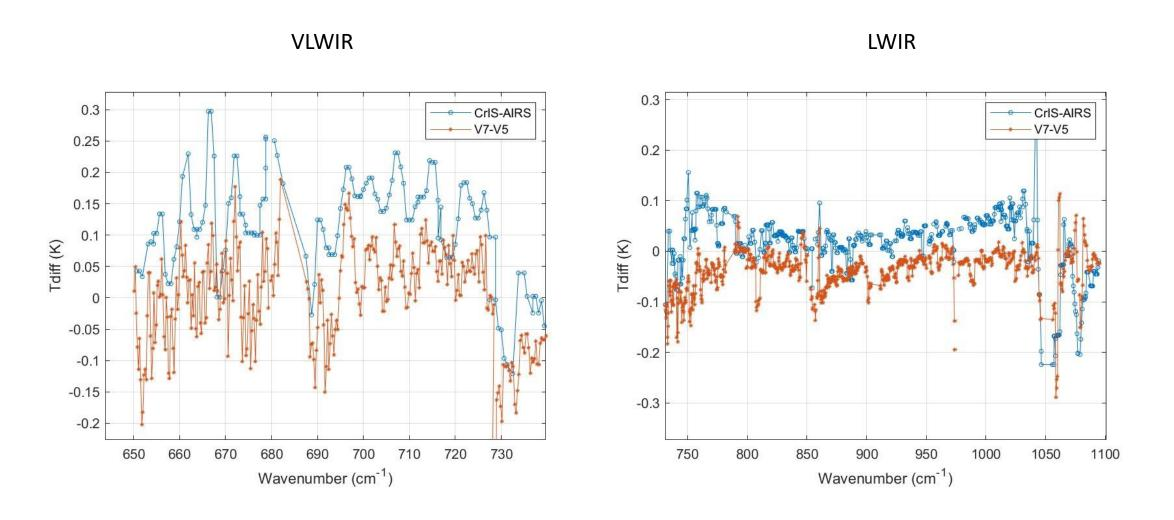
V7k Uses Separate A & B Nonlinearity





V7k-V5 Differences Follow CrIS-AIRS





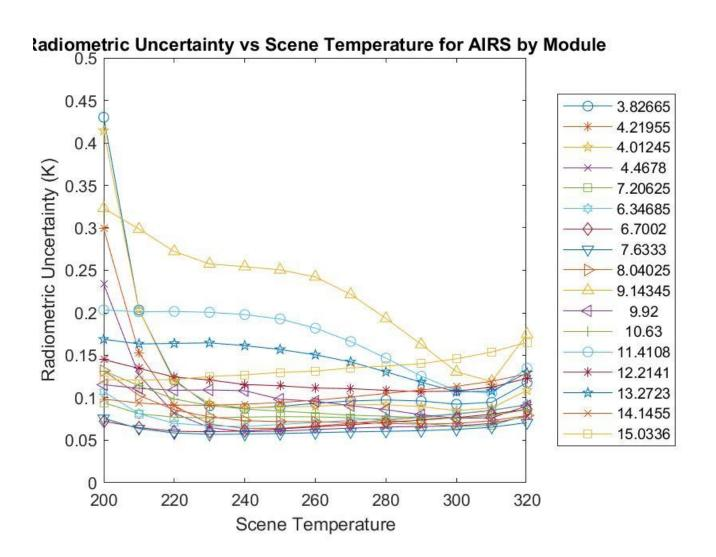


V5 Radiometric Uncertainty (1-sigma)



Radiometric Uncertainty Inputs at 9.14 μm and Impact to Calibration at 260K

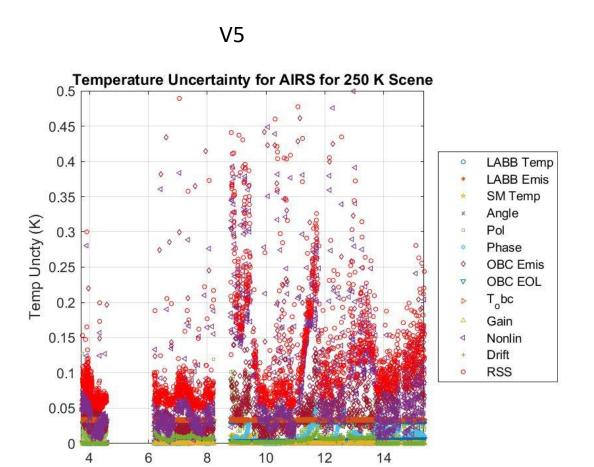
Parameter	1-σ	1-σ
	Paramete	Radiometri
	r	С
	Uncty	Uncty (K)
Version	V5	V5
Uncertainty in LABB Temperature	0.03K	0.03K
Uncertainty in LABB Emissivity	0.00005	0.002K
Uncertainty in Scan Mirror Temperature	1.25K	0.006K
Uncertainty in Polarization Amplitude	.0009	0.04K
Uncertainty in Polarization Phase	.08	0.005K
Uncertainty in OBC Blackbody Emissivity	.002	0.07K
Uncertainty in OBC Blackbody Emissivity (EOL)	0.0001	0.004K
Uncertainty in OBC Blackbody Temperature	0.05K	.04K
Uncertainty in Nonlinearity	2.7%*	0.21K
Uncertainty in drift in space view	0.04dn	0.001K
Total Uncertainty at 260K		0.24K

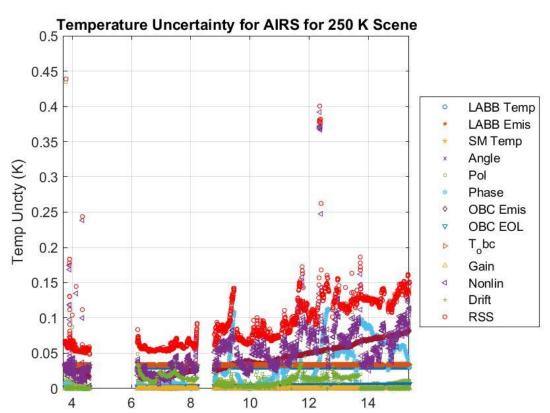




V7k Reduces Radiometric Uncertainty (1σ)







V7k

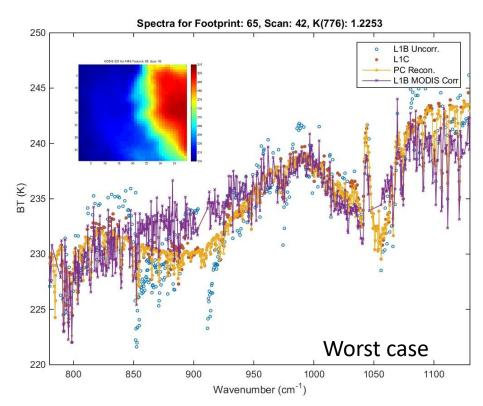


Spatial Response Impacts Radiometric Response



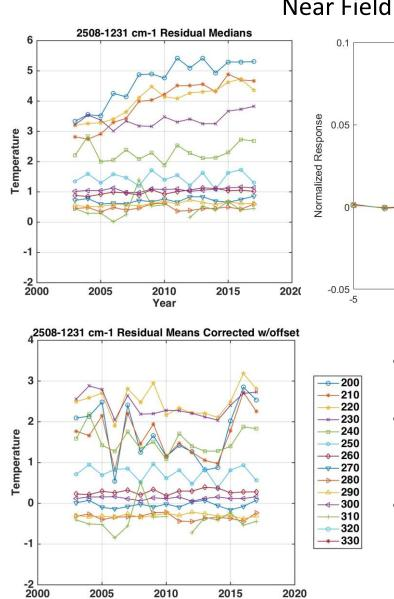
Within Pixel

Differing point spread functions can cause breaks in AIRS spectra in Non-uniform scenes



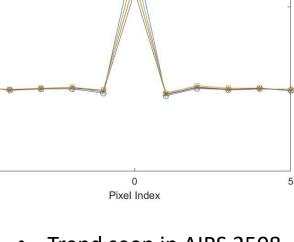
- AIRS Level 1C can reconstruct bad channels
- Using an imager (MODIS) can correct effect

T.S. Pagano, H. Aumann, D. Elliott,, E. Manning, "Improving AIRS radiance spect in high contrast scenes using MODIS', Proc. SPIE 9607-19, San Diego, CA (2015)



Year

Near Field



Time Dependence of NFR in Scan Direction

- Trend seen in AIRS 2508 when viewing DCCs
- Regression of PSF on the difference with 1231 cm⁻¹ reveals changing PSF
- Correction of PSF removes trend



L1C Designed to Make Life Easier



Version 6.0

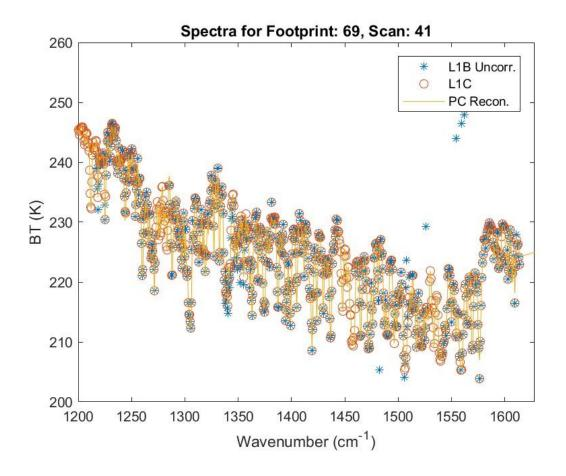
- Designed to facilitate use of AIRS Level 1 radiances
 - For Comparison to other Hyperspectral IR
 - For Comparison to Broadband Imagers
 - For Ingest by L2 Retrievals
- Version 5 L1B for all "good" channels
- Fills Dead Channels with PC Reconstruction (PCR)
- Fills bad Cij (Co-registration) Pixels with PCR
- Fills Gap with PCR
- Fills Very High Noise Pixels with PCR
- V6.0 L1C is available only on a limited basis

Version 6.6

- Same as Version 6.0 but with...
- Constant Frequency Grid (does not change with time)
- V6.6 L1C will be used to support LLS's CHIRP product

Version 7.0

- Same as Version 6.6 but with
- Updated filling algorithms.
- Version 7k Radiometric and Polarization Coefficients
- netCDF Output



AIRS.2014.03.01.124.L1C.AIRS Rad.v6.1.0.2.X14295151145.hdf



CubeSat IR Atmospheric Sounder (CIRAS) at JPL







Camera Electronics (IR Cameras)



Dewar (IDCA) (IR Cameras)



Cryocoolers + Electronics (Ricor K508N)



Payload **Electronics**



Stepper Motor + Mirror (Lin Eng)



Hardware Available

Blackbody Assembly Black Silicon



Immersion Grating (JPL)

Spacecraft

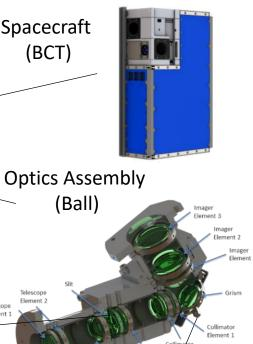
(BCT)

(Ball)



Designs Available

Slit (JPL)



Collimator Element 3



Summary and Conclusions



- NASA AIRS on Aqua in excellent shape through 2022
- Interest in AIRS radiance data record growing due to long duration in space
- Radiometric Calibration Coefficients Updated for V7
- Expect release in 2020
- Changing spatial response in AIRS impacts channel-to-channel calibration and trends. New correction methods in place
- AIRS Level 1C provides good correction. Best for use with cross-cal
- New CubeSat IR Atmospheric Sounder (CIRAS) can lead to constellations of IR sounders. Expect to build on cross-cal between legacy sounders